Ultra secret chat using Wi-Fi covert channel

Data exfiltration inside 802.11 protocol frames







About @yadox

Ethical hacker, expert in network engineering and system administration, with extensive experience in network infrastructures of all sizes. During his professional career, he has carried out international projects for large corporations in the banking, insurance, telecommunications, and Government security sectors among others.

In recent decades he has specialized extensively in wireless technologies, successfully leading numerous projects for security planning, implementation and auditing. With his company (WiFense), he has developed an interception system for one of the largest global intelligence corporations based in Israel. In the field of cybersecurity, he carries out regular interventions for the press, as well as lectures and training cycles in various universities and congresses.

Co-founder of Mundo Hacker, a team with which he has broadcasted programs on radio, streaming, podcast, conferences, as well as shows on public TV (Telecinco, Discovery Max, TVE La Dos and Channel Trece in Colombia). He published numerous publications and articles in specialized magazines, also collaborating with Ra-Ma editorial, through which he has written and published several books on computer security. For some years now, he has been a regular security trainer for intelligence, defense and national security services for many international governments.





Definitions



Data exfiltration: defines the act of extracting and transferring information from computer systems without authorization of the owners.

- Requires physical access or network access
- Used to steal or leak information
- Requires strict data access prevention and DLP techniques
- In Governments and secure corporate environment is difficult to succeed
- Used in recent data leaks
- Traditional methods and more creative methods





Definitions

Covert Channel [Wikipedia]: a covert channel is a type of computer security attack that creates a capability to transfer information objects between processes that are not supposed to be allowed to communicate by the computer security policy.

- When the main channels are secure, data exfitration gets difficult
- Information hiding using overt channels. Hidden channels
- Shared resource for sender and receiver. Synchronization.
- Elude standard hardware, firmware, software (drivers)
- Taking advantage of technology and standards.
- Channel undetectable / un-interceptable
- Sniffing and recognizing patterns
- Data obfuscation and encryption





Requirements

Hardware

Wi-Fi monitor mode adapter. ALFA AWUS-036NHA

OS

Linux OS, Kali Linux (recommended)





Python (2-3)

Hacking language for excellence

Scapy python library

Dot11 class

Packet manipulation library







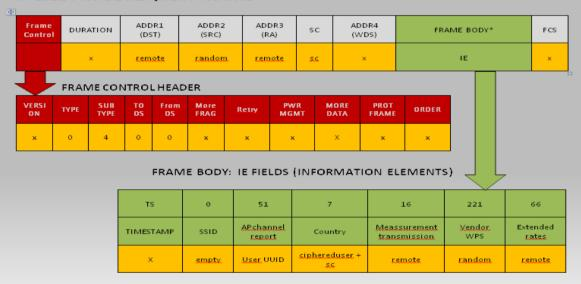
A bit of theory

802.11 PROTOCOL (description)

Layer 2 protocol

Network protocols structure (frame struct)

802.11 PROBE REQUEST FRAME

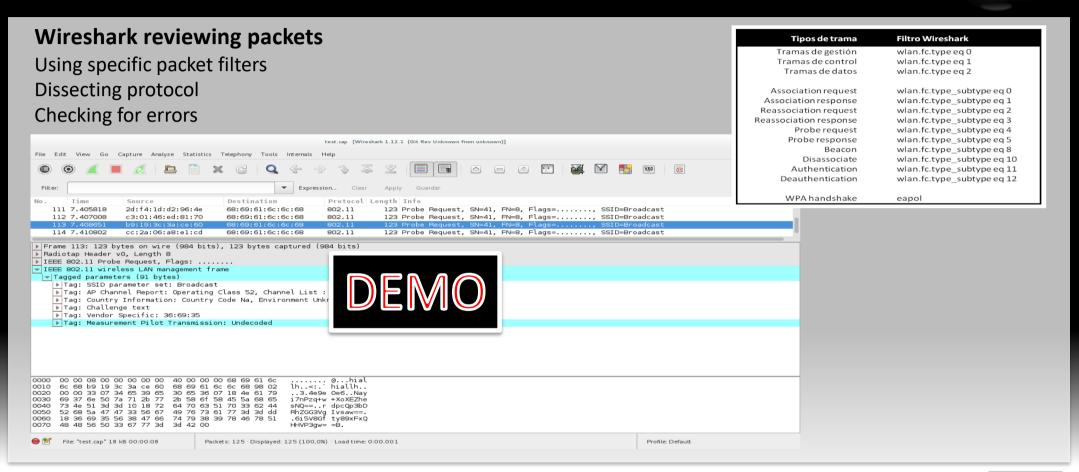






What is 802.11?









Code revision

Protocol manipulation with Scapy

Type of frames to use

Channel, MAC, encryption key calculation

```
try:
      SECRET AND HIDDEN CHAT VIA WI-FI COVERT CHANNEL
      print "Welcome to Hidden Wi-Fi Chat! Enter :exit: to exit if you wish!"
      # Ask for monitor mode interface
  interface = raw input("Enter your Wi-Fi interface [%s]: " %defaultinterface)
      if interface == ": interface=defaultinterface
  if not InitMon(interface): exit(-1)
      # Asks for the alias of the user
  username = raw input("Enter your User name or alias: ")
      if username == ": exit()
      if username[0] == ":": exit()
      uuid = md5(getmac(intfmon))[7:14]
  userlist[uuid]=username
```





Demo time

https://github.com/yadox666/

```
root@laptop386:/home/yadoxusr/Descargas/raspberry/WiFi_CCC# python wifichat.py

SECRET AND HIDDEN CHAT VIA WI-FI COVERT CHANNEL

Welcome to Hidden Wi-Fi Chat! Enter :exit: to exit if you wish!

Enter your Wi-Fi interface [w Enter your User name or alias Define private IRC channel na Setting mon1 to channel: 9 (5 Just write and press enter to send!


bob: hi bob: how are you
```






Conclusions & Questions

- Detection and avoidance
- Difficulties
 Hardware, Drivers, Monitor mode, encryption
- Anti detection techniques
- Want more info?
 Ask for Python Scapy Dot11 book.









Don't forget to visit our stand in the hacking armory section.

You'll discover all thE Hacking tools you need



